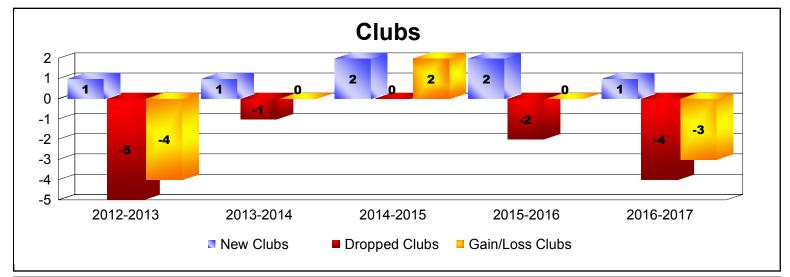
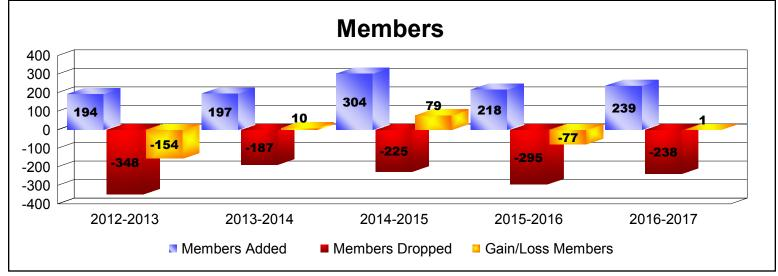
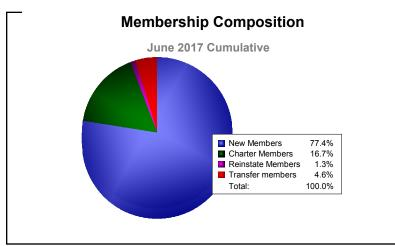
District 118 Y

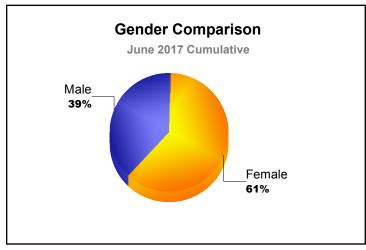
As of June 2017 Cumulative

Year	New Clubs	Dropped Clubs	Gain/ Loss Clubs	New Members	Charter Members	Reinstate Members	Transfer Members	Total Member Added	Total Members Dropped	Gain/ Loss Members
2012-2013	1	-5	-4	127	29	7	31	194	-348	-154
2013-2014	1	-1	0	149	31	1	16	197	-187	10
2014-2015	2	0	2	211	69	10	14	304	-225	79
2015-2016	2	-2	0	140	60	3	15	218	-295	-77
2016-2017	1	-4	-3	185	40	3	11	239	-238	1
Average	1	-2	-1	162	46	5	17	230	-259	-28









MBR0065 Page 1 of 1 7/21/2017 12:49:51PM